

INVOICE

Invoice Invoice Date : VIII-5-2354 : 10/1/2022

Amount due: 3000000(IDR)

jppipa@unram.ac.id / jppipa.unram@gmail.com http://jppipa.unram.ac.id

Bill to:

Novita Rany, Oktavia Dewi, Herniwanti

Publication fee:
The Effectiveness of Media Modules on Triggering Community-Based Total
Sanitation Programs (STBM) in Siak Riverside Settlement
Translate fee

Subtotal
3000000(IDR)
Total
3000000(IDR)

Please send your payment to BTN, No. 0000901500642451, Ruth Rize Paas Megahati Siregar.

Notes

Dear. Novita Rany, Oktavia Dewi, Herniwanti

Based on the results of the first review conducted by the editorial team of Jurnal Penelitian Pendidikan IPA (JPPIPA), your manuscript is ACCEPTED and it will be continued to our external reviewer. The publication fee for your accepted paper for volume 8 Issue 5, November 2022 is due on 11/5/2022

Jurnal Penelitian Pendidikan IPA (JPPIPA) Indexed by:









[JPPIPA] Editor Decision





22T <jppipa@unram.ac.id> To: Novita Rany, Oktavia Dewi, Herniwanti



Sun, Nov 27, 2022 at 7:56 PM 🏠

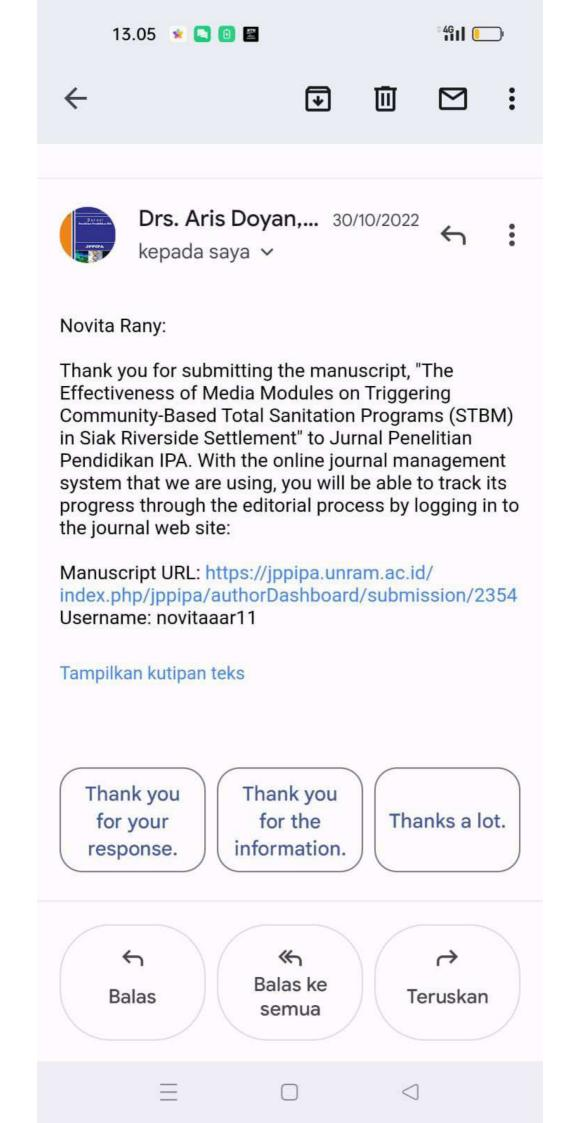
Novita Rany, Oktavia Dewi, Herniwanti:

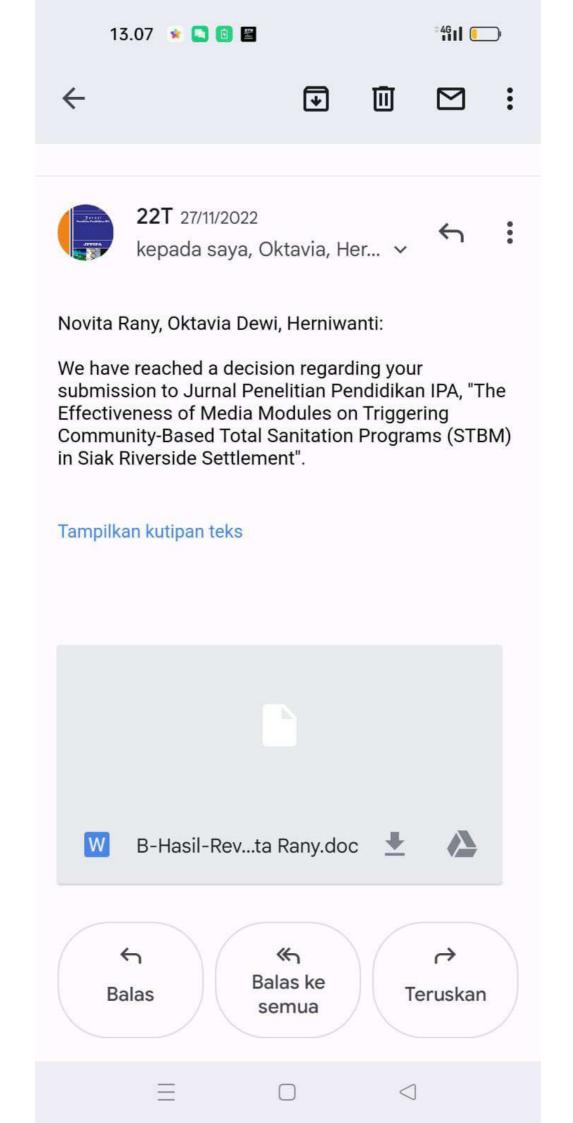
We have reached a decision regarding your submission to Jurnal Penelitian Pendidikan IPA, "The Effectiveness of Media Modules on Triggering Community-Based Total Sanitation Programs (STBM) in Siak Riverside Settlement".

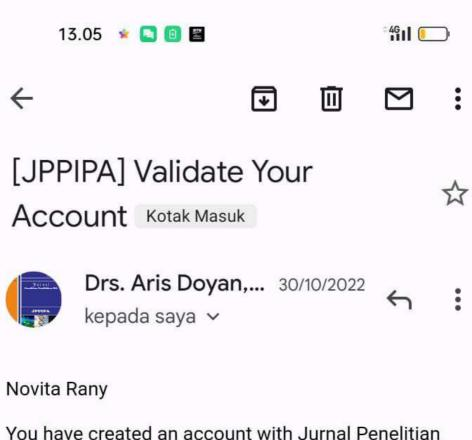
Our decision is to: Accept Submission



B-Hasil-Revi....doc 263kB







You have created an account with Jurnal Penelitian Pendidikan IPA, but before you can start using it, you need to validate your email account. To do this, simply follow the link below:

https://jppipa.unram.ac.id/index.php/jppipa/user/activateUser/novitaaar11/z7UeB5

Thank you, Drs. Aris Doyan, M.Si., Ph.D





JPPIPA 7(1) (2020)

Jurnal Penelitian Pendidikan IPA

Journal of Research in Science Education

http://jppipa.unram.ac.id/index.php/jppipa/index



The Effectiveness of Media Modules on Triggering Community-Based Total Sanitation Programs (STBM) in Siak Riverside Settlement

Novita Rany^{1*}, Oktavia Dewi¹, Herniwanti¹

¹/Master in Public Health, Universitas Hang Tuah, Pekanbaru, Riau, Indonesia

DOI: https://doi.org/10.29303/jppipa.v6i1.264

Article Info Received: Revised: Accepted:

Correspondence: novitaaar11@gmail.com Abstract: The Community-Led Total Sanitation Program is an approach to change sanitation hygiene behavior through triggering activities, which has not yet achieved the national target. This study aimed to analyze the implementation of the Community-Led Total Sanitation Program in a sustainable environment in a suburban settlement. This was a qualitative study with an action research approach in three districts in the Siak River suburb. The participants of this study were residents who lived on the banks of the Siak river and the holders of the Environmental Health Program at the Public Health Center. Data were collected through direct observation and in-depth interviews regarding the Open Defecation Free (ODF) program, handwashing with soap, household food and beverage management, household waste management, and household liquid waste management. This study found that the community-led total sanitation program in the suburban of the three sub-districts of the city of Pekanbaru was not well implemented yet, especially in the ecological aspects of the Open Defecation Free (ODF) program, waste management, and liquid waste management program. Economically, the implementation of the program by non-governmental organizations had not been supported. Socially, health workers and community leaders provided education related to environmental sanitation and obtained a level of interpretation above 70%.

Keywords: Community-led total sanitation, Education models, Non-governmental organizations

Citation:

Rany, R., Dewi, O., & Herniwanti. (2022). The effectiveness of media modules on triggering community-based total sanitation programs (stbm) in Siak riverside settlement. Jurnal Pendidikan Penelitian IPA), 1(1), 1-4. DOI: https://doi.org/10.29303/jjppipa.v1i1.264

Introduction

In the period 2000-2017, there was an increase in the use of clean water services around the world. Population in rural areas by 1.7 million people or 0.48 percent per year. In 2015 there were 85% used clean water services, and 68% used basic sanitation services. 68% of the world's population dies from diarrhea in areas that use unhealthy water and poor sanitation and environmental hygiene (WHO, 2020). Indonesia is currently facing problems in the field of sanitation. Hygiene and environmental sanitation are strongly

influenced by community behavior, therefore the key to success lies in empowering the community itself. Government programs are needed to overcome these problems. The government in (Permenkes, 2014) formulated the Community-Based Total Sanitation (STBM) program, which is an approach program to change community hygiene and sanitation behavior through community empowerment with the triggering method, which involves community participation with community self-help. This is also in line with research according to (Sigler, Mahmoudi, & Graham, 2015) on the analysis of behavior change techniques in the

 $\hbox{*Corresponding Author: novitaear} 11@gmail.com$

Commented [AD1]: Lokasi penelitian tidak perlu di tampilkan di judul.

Pada abstrak kesimpulan 70% dijjelaskan keterkaitan dengan kesimpulan pada bab akhir.

Community Total Led Sanitation program in Washington which found that behavior change is very important for the achievement of the successful of the STBM Program.

Community-Based Total Sanitation (STBM) is an approach to changing sanitation hygiene behavior through triggering activities and is also an adoption of the success of total sanitation development by applying the CLTS (Community-Led Total Sanitation) model. What is contained in the STBM program consists of a community-based Total Sanitation pillar, hereinafter referred to as the STBM Pillar, namely hygiene and sanitary behavior which is used as a reference in the implementation of Community-Based Total Sanitation. STBM consists of five pillars, namely Stop Opening Open Defecation (BABS), Washing Hands with Soap (CTPS), Household Drinking Water and Food (PAMM-RT), Household Management Management (PSRT), and Household Wastewater Management. (PALRT).

From the results of observations in the Pekanbaru City area, there are still households that have not 100 percent (%) implemented STBM, especially seen from several sub-districts that are drained by the Siak river, there are still people who defecate on the banks of the river. This is certainly a source of disease transmission for the community and is very disturbing in terms of aesthetics due to the smell that is caused, besides that houses and the surrounding environment are still found that do not meet health requirements, and there is no wastewater disposal channel and the habit of littering. In this case, it can be seen from the indicators that a village has STBM: 1). First Pillar: If the whole community already has access to and uses latrines; 2). Second Pillar: If all houses already have CTPS facilities; 3). Third Pillar: If the whole family has treated water before drinking and stored it in a clean and safe place; 4). Fourth Pillar: If the whole house already has a trash can/pit; 5). Fifth Pillar: If all houses have disposed of sewer/infiltration pit wastewater.

The triggering of STBM by the Pekanbaru City Health Office is still prioritized on the first pillar, namely, Stop Opening Open Defecation, but in this study, the researchers also discussed four other pillars, namely Hand Washing with Soap, Management of Drinking Water, and Food in the Household, Household Waste Protection, and Household Liquid Waste Protection. The monitoring of these five pillars is expected to find out the implementation of the Community-Based Total Sanitation Program (STBM) in the community.

Based on the researcher's initial survey, the Siak River passes through several sub-districts in Pekanbaru City. Pekanbaru City consists of 12 sub-districts with 58 sub-districts, only 3 sub-districts are crossed by the Siak River. The following are the districts that the Siak River passes through:

District Fifty

According to the initial survey, the Lima Puluh sub-district consists of 2 villages that the Siak river passes through, namely the Tanjung Rhu Village and the Pesisir Village with an area of 2.54 km2. This area is also a sediment of rivers and swamps, most of which are prone to inundation and flooding.

Payung Sekaki District

According to the researcher's initial survey, the Umbrella Sekaki sub-district consists of one village that the Siak River passes through, namely Air Hitam Village. This area is also a sediment of rivers and swamps, most of which are prone to inundation and flooding.

Coastal Rumbai District

According to the researcher's initial survey, the Rumbai Pesisir sub-district which the Siak river passes through consists of three villages, namely Meranti Pandak Village, Tebing Tinggi Okura Village, and Limbungan Village. This area is an area formed from river deposits and swamps that are prone to flooding. This study aims to analyze the application of the STBM program to a sustainable environment on the outskirts of the Siak River, Pekanbaru City, analyzing community self-help in the application of STBM to a sustainable environment on the outskirts of the Siak River in Pekanbaru City and finding an educational model in implementing the Community-Based Total Sanitation Program (STBM) for a sustainable environment.

Method

Target

The target is the population living on the banks of the Siak River with a total of 386 households STBM method. The research was carried out in the Pekanbaru City Region which includes three subdistricts traversed by the Siak River, namely Payung Sekaki District, Rumbai Pesisir District, and Limapuluh Kota District. This study uses a survey type of research (quantitative-qualitative mix) which aims to obtain indepth information about educational trends toward the implementation of the STBM Program in Pekanbaru City in 2018. Data collection techniques were carried out through observation and interviews.

Intervention

This study uses the STBM program educational intervention with the Education Module facility. According to Mulyasa (2002), the module is a learning process regarding a particular unit of discussion that is arranged systematically, operationally, and directed for use by students, accompanied by guidelines for its use by teachers. In this study, the module produced goes through stages in a flow, starting from problem identification and then identifying characteristics, so that goals can be formulated and theory development about STBM, from the series, can be designed starting from the principles, and objectives of STBM and accompanied by interesting pictures, and instructions for implementing STBM. After the module is designed, an expert test is carried out involving design experts, STBM program holders, and health promotion experts, this activity is preceded by FGD (Focus Group Discussion) activities, then validation is carried out from each of these experts, and the module also goes through several revisions, then the effectiveness test is carried out to the community and validation is also carried out. The module development flow chart can be seen in Figure 1.

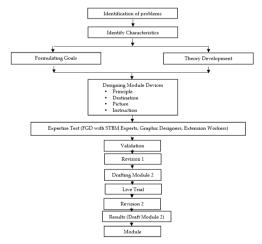


Figure 1. The flow of the STBM Education Module

Module Validity

The validity of the module used in this study is to use a questionnaire and observation.

Questionnaire

There are 2 types of questionnaires used in the data collection process in this study, namely expert validation questionnaires (design experts, STBM

program holders, and health promotion personnel) and module assessment questionnaires by the community. Questionnaires given to design experts, STBM program holders, and health promotion staff were used to determine the feasibility of the module as an STBM Program Education medium, while the questionnaire given to the community was to determine the level of public understanding of the module content as an indicator of the effectiveness of the module being made.

Observation

Observations made to the community aim to determine the community's application of the 5 pillars of STBM.

Learning Outcome Test Sheet

This test is made based on the objectives to be achieved, namely to determine the community's ability to master STBM material. The tests tested are presented in a questionnaire to train the community to apply the 5 pillars of STBM with their ideas in addition to being guided by the module.

The questionnaire I, module validation sheet by design experts, STBM program holders, and health promotion personnel.

The questionnaire I for design experts, STBM program holders, and health promotion personnel is given at the validation stage, then the questionnaire data will be analyzed descriptively quantitatively, by using percentages in the form of descriptions and exposure to learning media in the form of modules developed. The percentage of the questionnaire data was obtained based on the overall score calculation. The provisions of the score used as the rating scale can be seen in Table 1. below:

Table 1. Validation score conditions

Criterion	Score
Not very good	1
Not good	2
Pretty good	3
Good	4
Very good	5
(Source: Laksono, 2005)	

To calculate the percentage of eligibility for each indicator, the calculation formula used is as equation 1.

$$K = \frac{F}{N \times I \times R} \times 100 \% \dots (1)$$

Information:

K = Percentage of eligibility criteria

F = Total number of respondents' answers

N = Highest score in the questionnaire

I = Number of questions in the questionnaire

R = Number of raters (Riduwan, 2009).

Questionnaire II, Community Response Sheet

Questionnaire II for community responses given during the trial, the results will be analyzed descriptively. The provisions of the score used as the rating scale can be seen in Table 2. below:

Table 2. Assessment of Learning Media

Criterion	Score (%)
Not very good	0 - 20%
Not good	21 - 40%
Pretty good	41 - 60%
Good	61 - 80%
Very good	81 - 100%
(Source: Riduan, 2019)	

To calculate the percentage of eligibility for each indicator, the calculation formula 2.

$$K = \frac{F}{N \times I \times R} \times 100 \%. \dots (2)$$

Information:

K = Percentage of eligibility criteria

F = Total number of respondents' answers

N = Highest score in the questionnaire

I = Number of questions in the questionnaire

R = Number of raters

(Riduwan, 2009).

Result and Discussion

Module Validation By design experts

The feasibility of the wiper and washer system module is assessed from 3 general aspects, namely design, content (engineering), and module language, using a module validation sheet (questionnaire). The assessment of these three aspects is carried out by a graphic design expert who has competence in design, content (engineering), and language skills. The module validation technique is by placing a checkmark in the evaluation column of the available validation sheet. On the module validation sheet, there is also a suggestion or input column that can be filled in by the module validator, where the suggestions and input are used as

guidelines for module improvement/revision. In detail are as follows:

Table 3. Module validation results by design experts

)
Aspect	Score (%)
Illustration	83.32%
Format	74.64%
Face or Cover	73.43%
Average percentage	77.13% (Good)

Module validation by STBM program holder

Table 4. Results of Module Validation by STBM Program Holders

Aspect	Score (%)
Characteristics	76.06%
Contents	78.65%
Manners	86.67%
Average percentage	80.64% (Very good)

Module Validation by Health Promotion Expert

Table 5. Results of Module Validation by Ali Health Promotion

Aspect	Va Sco	lidat ore	ion	Total Score	Score (%)
Language	4	4	4	12	80.00
Language rules and vocabulary	5	4	4	13	86.67
Instructions and orders	4	4	4	12	80.00
Total Prosentase Validasi Modul				82.20	

Effectiveness of Education on the Community

The effectiveness of STBM Education by using the module will be analyzed descriptively quantitatively and the data obtained during education using the module and during education without using the module. This comparison is done by comparing the test group that uses the module, with the group that does not use the module. The following is a table of values for the K2 group and the K3 group. This is in line with the results of Susanto's research (2018) where there is a significant relationship between the use of media modules on educational success, which is indicated by an alpha < 0.05.

Table 6. Comparison of values between classes using modules and not using modules

Туре	Average value Pre- test (%)	Average value Post-test (%)
Using Module (K2)	56.25%	84.10%
Without Using	36.40 %	56.00 %
Modules (K3)		

Commented [AD3]: Delete persen di setiap baris, kar sdh ada di judul tabel.

Perlu di jelaskan lebih rinci hubungan antara Aspect d Score. Di ambil dari sumber mana? Di sarankan melal ieee atau junral terindex scopus 3 tahun terakhir.

Commented [AD4]: Delete persen di setiap baris, kan sdh ada di judul tabel

Commented [AD2]: Hasil Analisa perlu di jelaskan le rinci sehingga terkait dengan permasalahan yang di

Commented [AD5]: Analisa tabel perlu di pertambah dengan hubungan antara hasil tabel dengan penelitian sebelumnya.

From the Table above, the pre-test and post-test scores from the community were obtained. It is known that the people who used the module (K2 group) were declared successful at 84.1% in the posttest while in the pretest only 56.25% were successful. While in the K3 group, the pretest was only 36.4%. Meanwhile, in the post-test, the K3 group obtained a percentage of 56%. If it is seen from the increase in scores between the pretest and posttest groups using the module and without using the module, the group using the module got an increase in score of 26.6.

The group without using the module got an increase in value of 14.63. this shows the effectiveness of using the module with conventional learning. Those who use the module have more satisfying results because, in education, the community can learn more about the application of the 5 pillars in the module if in the education process the community does not understand. Education using modules makes the community more active in the learning process because in the module they face problems or activities that must be completed. Meanwhile, without using the module, the community only depends on the knowledge provided. It can be concluded that learning using modules is more effective than without using modules.

Achievement of feasibility the module that has been completed is validated by 3 validators. Based on the validation results, it is known that the developed module is very suitable to be used as a learning medium. In conducting validation, there are several aspects to be considered. These aspects include characteristics, content, language, illustrations, format, appearance or cover, and module manners.

The results of the validation on the characteristic aspects of the module show an average percentage of 76.06%. This shows that people will easily understand in learning the module because the language used in writing the module is easy to understand and the module can be used without relying on and not using other sources because the material in the module has met. The lowest score is found in adaptive module points at 67%. Due to the limited literature and knowledge of the researchers, the material in this module according to the validators has not adapted to the development of science and technology. It needs to be adapted to the development of science and technology. The other characteristics of the module get an even score. These properties or characteristics are very important to be applied to the module because with these properties the community and stakeholders can use the module well.

In the aspect of content, the average percentage of module validation results is 78.65%. The lowest score was 73.3% and the module material covered aspects of

knowledge and memory. For the developed module to be taught properly by STBM program stakeholders in the educational process, the module must be adapted to more creative STBM material and the development of science and technology.

This module must be free from SARA problems so that it does not cause division and can be accepted by the community. The lowest score of 73.3% lies in other assessment points. This is due to the limited literature that the author has about the material in the module. So that the illustrations in the module must be interesting and clear so as not to make it difficult for the participants.

The validation results on the aspect of the module format show an average score of 74.64%. The highest score of 80% lies in the numbered points in the clear module. The numbering in the module is clear and orderly so that the reader does not get confused in learning. It is important to generate interest. If the module looks less confusing, people will be more enthusiastic about learning the module. Assessment The points contained in this aspect have an even rating.

The average percentage of 73.43% lies in the face or cover aspect. In this aspect, three points get an even score and the highest is 80%. The selection and arrangement of words and images make the cover of this module more attractive. The cover of the module is designed in such a way as to arouse interest and desire to read.

The average percentage is 86.67% in the aspect of manners. All points contained in this aspect receive an equal rating from the validator. Manners are very important to be applied in the module. The content, language, illustrations, and other components of the module must also not conflict with Pancasila and the 1945 Constitution, and not endanger security, unity, and national stability. In addition, the module components developed must be protected from things that can cause SARA problems and must avoid the impression of pornography.

In general, the validation results obtained a total average score of 79.93%. These results indicate that the module developed is in the very feasible category, this category is shown from the validation results that reach the interpretation criteria of 70% by the provisions.

Conclusion

Based on the results of the study, shows that the 5 pillars of the STBM program in each sub-district have not been implemented properly, so they are still far from reaching the national target. This can be influenced by community behavior factors and can also be caused by the not yet maximally related sectors in the implementation of this STBM program.

All sub-districts have not implemented community self-help in funding the implementation of STBM, this is due to the behavior of the people who do not consider the STBM program important. The model produced in this study is in the form of scenarios and modules that can be used by health extension workers as a guide or guide in implementing the correct STBM counseling to the community so that a sustainable environment can be implemented.

In this study, the resulting module goes through stages in a plot, starting from problem identification and then identifying characteristics, so that goal can be formulated and theory development about STBM can be made, from the series can be designed starting from the principles, objectives of STBM and accompanied by interesting pictures. and instructions for implementing STBM. After the module is designed, an expert test is carried out involving design experts, STBM program holders, and health promotion experts, this activity is preceded by FGD (Focus Group Discussion) activities, then validation is carried out from each of these experts, the module also goes through several revisions, then the effectiveness test is carried out to the community and validation is also carried out.

In general, the module validation results obtained a total average score of 79.93%. These results indicate that the module developed is in the very feasible category, this category is shown from the validation results that reach the interpretation criteria of 70% by the provisions.

References

- Ahsan, A., M. Alamgir, M. M. El-Sergany, S. Shams, M. K. Rowshon, and N. N. Nik Daud. 2014.
 Assessment of Municipal Solid Waste
 Management System in a Developing Country.
 Chinese Journal of Engineering. Volume 2014.
- Alzúa, María Laura, Habiba Djebbari, Amy J. Pickering. 2018. A Community-Based Program Promotes Sanitation. IZA Institute of Labor Economics. IZA DP No. 11446
- Bartram, J., Charles, K., Evans, B., O'hanlon, L., & Pedley, S. (2012). Commentary on community-led total sanitation and human rights: Should the right to community-wide health be won at the cost of individual rights?
- Chandra, B. (206AD). Pengantar Kesehatan Lingkungan. 2012.04.004
- Departemen Kesehatan, R. I. (2008). Strategi Nasional Sanitasi Total Berbasis Masyarakat. In *Jakarta:* Depkes RI.
- Ganing, A., & Chairani, M. (2016). Perilaku masyarakat terhadap sanitasi total berbasis masyarakat di

- Kabupaten Majene. *Jurnal Kesehatan Manarang*, 2(2), 66–71.
- Indriyani, Yulis., Yuniarti, & Latif, R. V. N. (2016). Kajian Strategi Promosi Kesehatan Sanitasi Total Berbasis Masyarakat (STBM) Kelurahan Tirto Kota Pekalongan. Unnes Journal of Public Health.
- Kemenkes RI. (2014). Peraturan Menteri Kesehatan Republik Indonesia Nomor 82 Tahun 2014 Tentang Penanggulangan Penyakit Menular. Penanggulangan Penyakit Menular.
- MCA-Indonesia, & Kesehatan, K. R. I. (2015). Pedoman Pelaksanaan Sanitasi Total Berbasis Masyarakat. Millennium Challenge A Ccount - Indonesia, (21), 16
- Mengistie, Bizatu and Negga Baraki. 2010. Communitybased assessment on household management of waste and hygiene practices in Kersa Woreda, Eastern Ethiopia. Ethiop. J. Health Dev. 2010;24(2).
- Mondol, Ebna Forhad, Md. Rokon Hasan, Md. Sayed Rahman, Salma Alam, Sm. Arifur Rahman and Tanisa Tasmim Sinthia. 2013. Solid Waste Management Strategy & Improvement of Existing Scenario Based on Market Waste. Global Journal of Researches in Engineering Civil And Structural Engineering Volume 13 (4).
- Nafisah, Hasna Atin, Sigid Sudaryanto, Naris Dyah Prasetyawati. 2018. Application of The First Pillar Of Sanitasi Total Berbasis Masyarakat (Community-Based Total Sanitation) With The Incidence Of Diarrhea Of Temon Kulon Village, Temon District, Kulonprogo. Jurnal Teknologi Kesehatan (Journal of Health Technology) Vol.14,
- Notoatmodjo, S. (2012). Promosi Kesehatan dan Perilaku Kesehatan. Jakarta: Rineka Cipta.
- Permenkes. (2014). Peraturan Menteri Kesehata RI No. 3 Tahun 2008.
- Rahim, Syuhaida Idha Abd. 2018. FOOD SAFETY,
 Sanitation and Personal Hygiene In Food
 Handling: An Overview From Islamic
 Perspective. International Journal of Civil
 Engineering and Technology (IJCIET) Volume 9 (9).
- Reddy, Venkatashiva, Yadlapalli S. Kusuma, Chandrakant S. Pandav, Anil Kumar Goswami, and Anand Krishnan. 2017. Water and Sanitation Hygiene Practices for Under-Five Children among Households of Sugali Tribe of Chittoor District, Andhra Pradesh, India. Journal of Environmental and Public Health Volume 2017.
- Resti Irmalasari, Najmah, N. A. F. (2011). Studi Komparatif Perilaku Buang Air Besar Pada Masyarakat Yang Telah Dan Belum Menerapkan Program Sanitasi Total Berbasis Masyarakat

Commented [AD6]: Kesimpulan terlalu Panjang, toleringkas lagi dan buat dalam 1 paragraf. Tambahkan hasil pengujian dan Analisa dari penelitia

dan tabel di atas.

Commented [AD7]: Pastikan referensi yang di tampi

ada di isi artikel

Perhatikan penulisan huruf besar dan huruf kecil pada

referensi Gunakan system Mendeley.

Artikel berasal dari jurnal bereputasi.

- (STBM) di Kecamatan Inderalaya. *Jurnal Ilmu Kesehatan Masyarakat*.
- Salesman, Frans. (2018). Effectiveness of Health Promotion to Community-Based Total Sanitation Outcomes in Nunsaen, Kupang, Indonesia. *Jurnal* Studi Komunikasi Volume 2 (1).
- Sarasdyani W. (2012). Cuci Tangan Pakai Sabun Dengan Benar Dapat Mengurangi Penyakit Menular.
- Sastrawijaya, A.Tresna. (2009). Pencemaran Lingkungan.Jakarta:PT.Asdi Mahasatya
- Swain, P., & Pathela, S. (2016). Status of sanitation and hygiene practices in the context of " Swachh Bharat Abhiyan " in two districts of India, 3(11), 3140–3146.
- Tambe, E.B., G.C. Ayongwaa,b , N.M. Ngwabieb, and G.T. Forbida. 2016. Characterization of Municipal Solid Waste for Planning Sustainable Waste Management in Kumba Municipality - South Western Cameroon. The Open Waste Management Journal, 2016, Volume 9
- U, D. N. M. (2013). Implementasi Sanitasi Total Berbasis Masyarakat (STBM). *Udayana Mengabdi*, 12(1), 27–31.
- Veerapu, Nagapraveen, P. Subramaniyan , B. A. Praveenkumar2 , G. Arun. Promotion of sanitation and hygiene in a rural area of South India: A community-based study. 201. Department of Community Medicine, Viswabharathi Medical College, Kurnool, Andhra Pradesh, India. Volume 5: Issue 3.
- Whittington, <u>Donald T.Lauria</u>, <u>Kyeongae Choe</u>, <u>Ieffrey A.Hughes</u>, <u>Venkateswarlu Swarna</u>, Albert M.Wright. 1993. Household sanitation in Kumasi, Ghana: A description of current practices, attitudes, and perceptions. *World Development Volume* 21 (5).
- Yang, Dan, Yang He, Bo Wu, Yan Deng, Menglin Li, Qian Yang, Liting Huang, Yaming Cao, Yang Liu. 2019. Drinking water and sanitation conditions are associated with the risk of malaria among children under five years old in sub-Saharan Africa: A logistic regression model analysis of national survey data. *Journal Pre*proofs.
- Yusran, Y. (2015). Pelaksanaan Program Stbm Stop Babs Di Desa Lembur Timur Dan Desa Luba Kecamatan Lembur Kabupaten Alor Tahun 2015. Jurnal Kesehatan Lingkungan, 09, 163–171.